# Comparative Annuity Reports

Your guide to comparing data about Single Premium Multi-Year Guarantee Deferred Annuity and Single Premium Immediate Annuity programs

June 2009 Phone 866-866-1999

www.comparativeannuityreports.com

Volume 30 Issue 06

#### SUMMARY OF ANNUITY TRENDS

(Copyright © 2009 WebAnnuities.com, Inc. All Rights Reserved)

## MULTI-YEAR GUARANTEE DEFERRED ANNUITY RATES

('Certificate' or 'CD-like' Annuities

Annual Effective Yield for Guarantee Period

	<u>Highest</u>	<u>Average</u>
3-Year annuity	2.50%	2.45%
4-Year annuity	2.80%	2.75%
5-Year annuity	3.75%	3.19%
6-Year annuity	3.92%	3.50%
7-Year annuity	4.04%	3.61%
8-Year annuity	4.75%	4.38%
9-Year annuity	3.97%	3.92%
10-Year annuity	5.00%	3.87%

#### SINGLE PREMIUM IMMEDIATE ANNUITY (SPIA) FACTORS

Monthly income per \$1000 premium for Life with 10 Years Certain payment option ("10C&C")

(Inside see detailed quotes for Single Life annuities as well for Life with 10 Year Certain)

SPIA Factor Averages listed below are derived from the companies surveyed by our study

Male Age 60	Highest \$6.01	Average \$5.85	Female Age 70	<u>Highest</u> \$6.73	Average \$6.58
Female Age 60	\$5.67	\$5.55	Male Age 75	\$8.03	\$7.72
Male Age 65	\$6.52	\$6.36	Female Age 75	\$7.57	\$7.34
Female Age 65	\$6.14	\$6.00	10-Yr. Pd. Cert.	\$10.17	\$9.72
Male Age 70	\$7.22	\$6.99	25-Yr. Pd. Cert	. \$5.81	\$5.54

#### Comparative Annuity Report Data on Multi-Year Guarantee and SPIA annuities are quoted monthly in Kiplinger's Retirement Report.

SPIA payout factors listed are for the <u>Life & 10 Year Certain Payment Option ("10C&C")</u>. Consumers should bear in mind this is only one of many income for life payout options through a Single Premium Immediate Annuity (SPIA). The Life & 10 Year Certain Option was selected as a "middle ground" between Life Only (higher monthly income) or the Life with Joint & Survivor Option (continued payment for the life of the annuitant as well as lifetime of surviving spouse... lower monthly payments). The above options are only a few of the many choices providing lifetime income through a SPIA. Remember, as an annuitant one, cannot outlive the guaranteed income provided by the life based SPIA. Please see our attached studies on "Single Premium Immediate Annuity (SPIA) Programs" for more important details.

Important Disclaimer: All rates published in this newsletter are subject to change without notice and may vary from state to state.



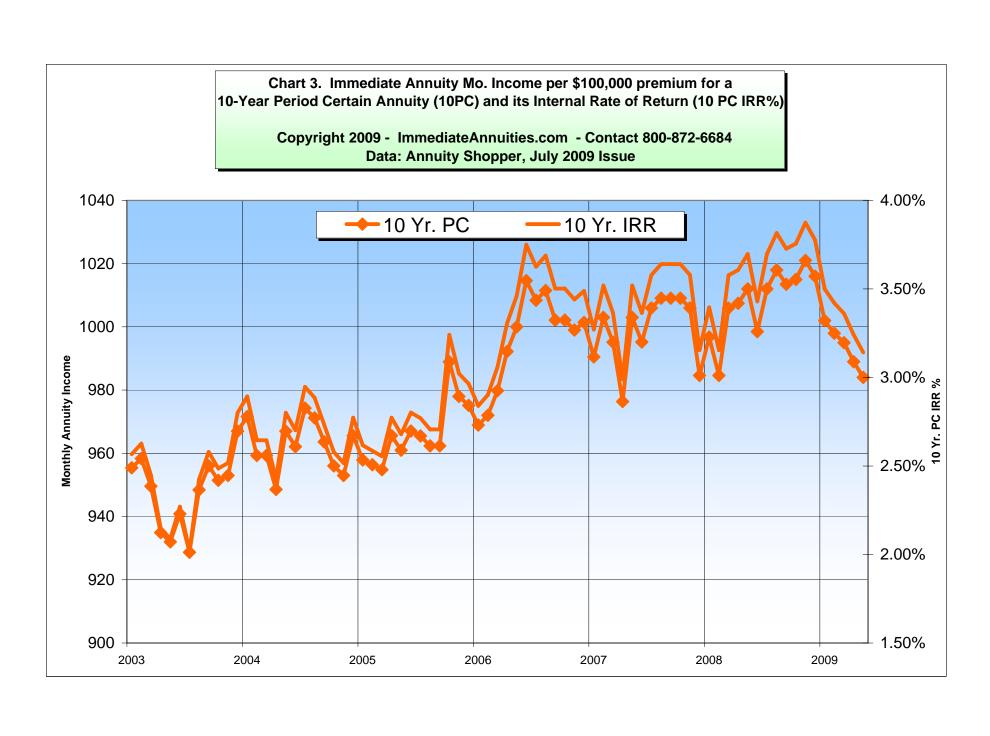
Copyright 2009 - WebAnnuities.com - All Rights Reserved Contact: 800-872-6684 - Updated June 1, 2009

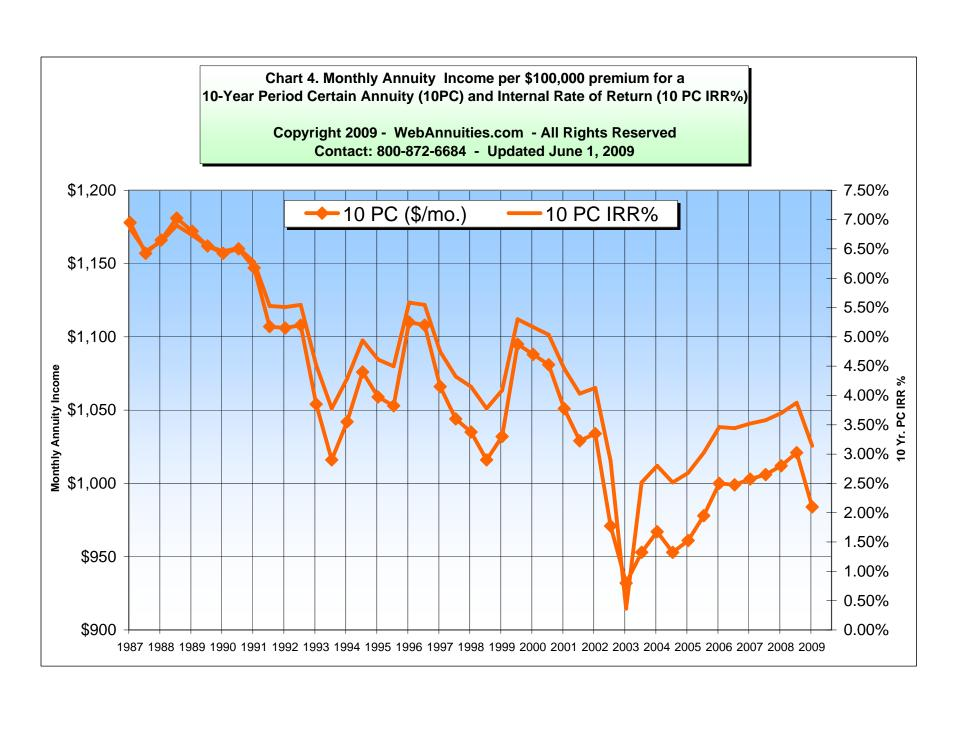


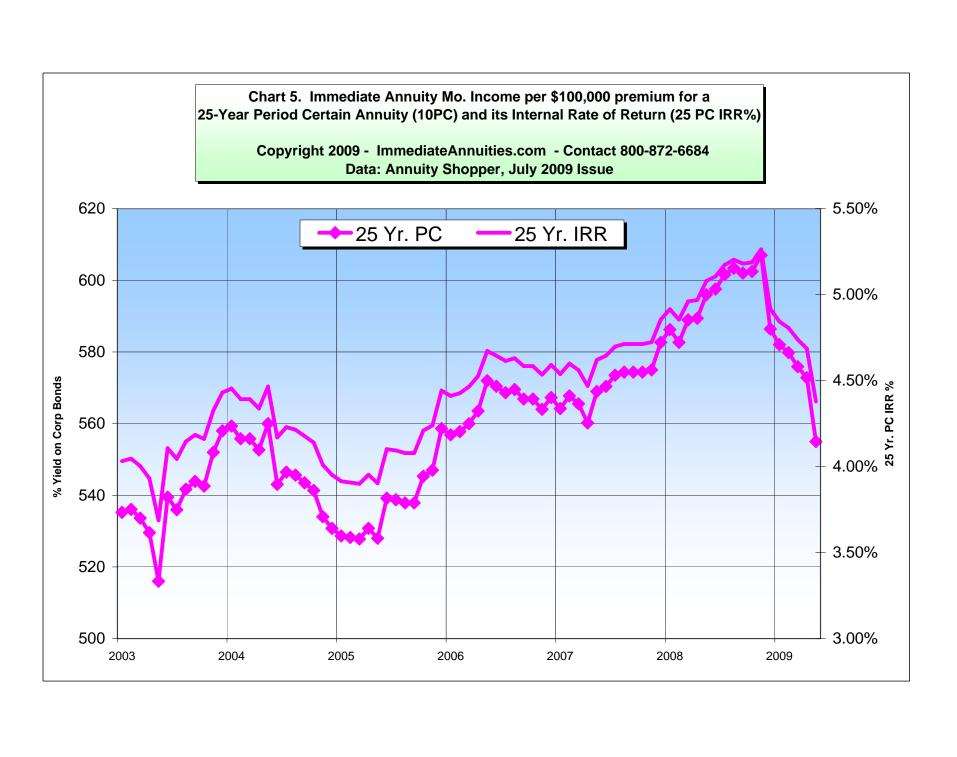


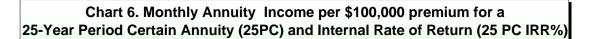
Copyright 2009 - WebAnnuities.com - All Rights Reserved Contact: 800-872-6684 - Updated June 1, 2009



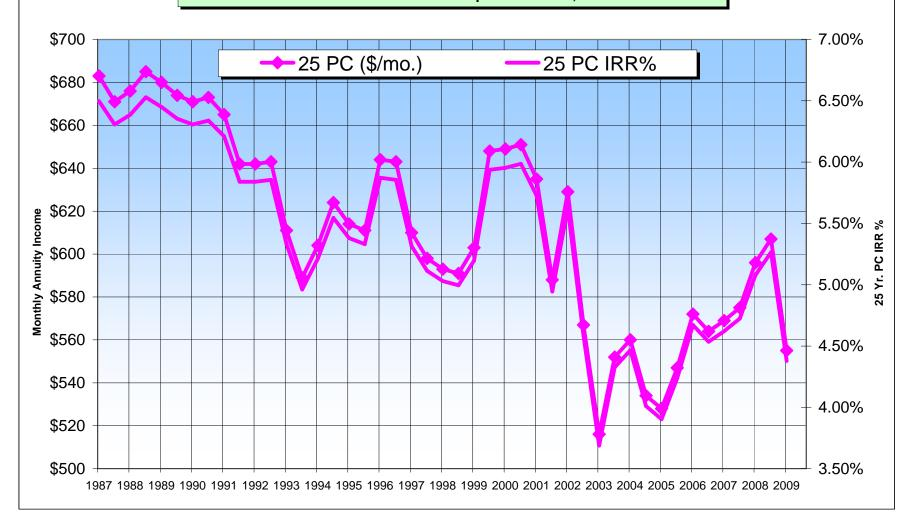


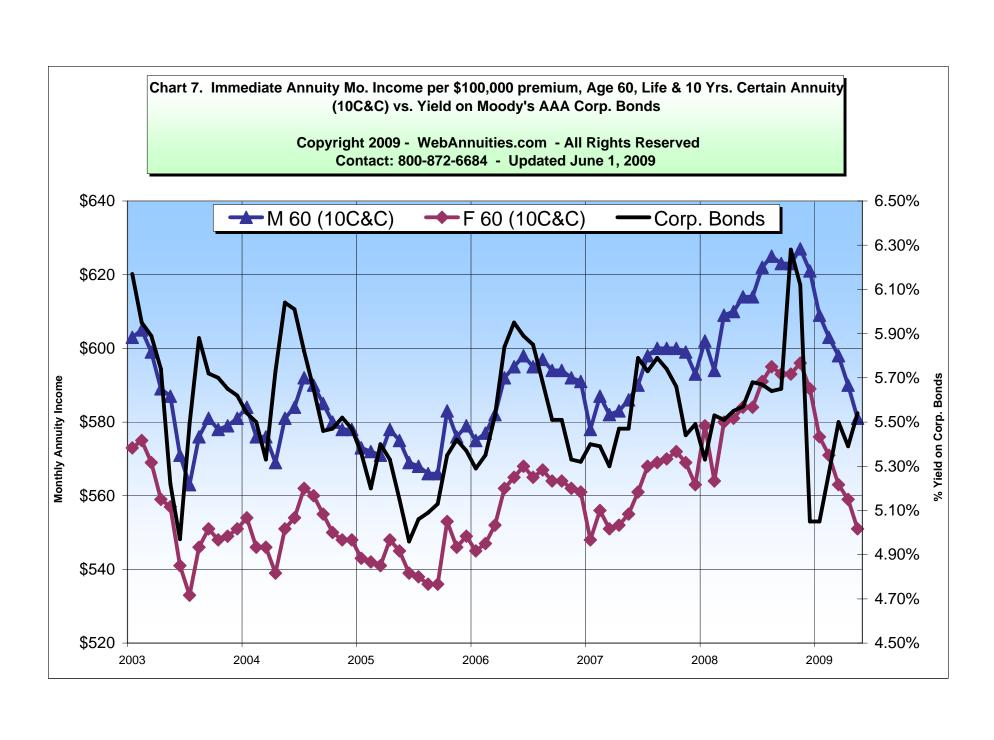


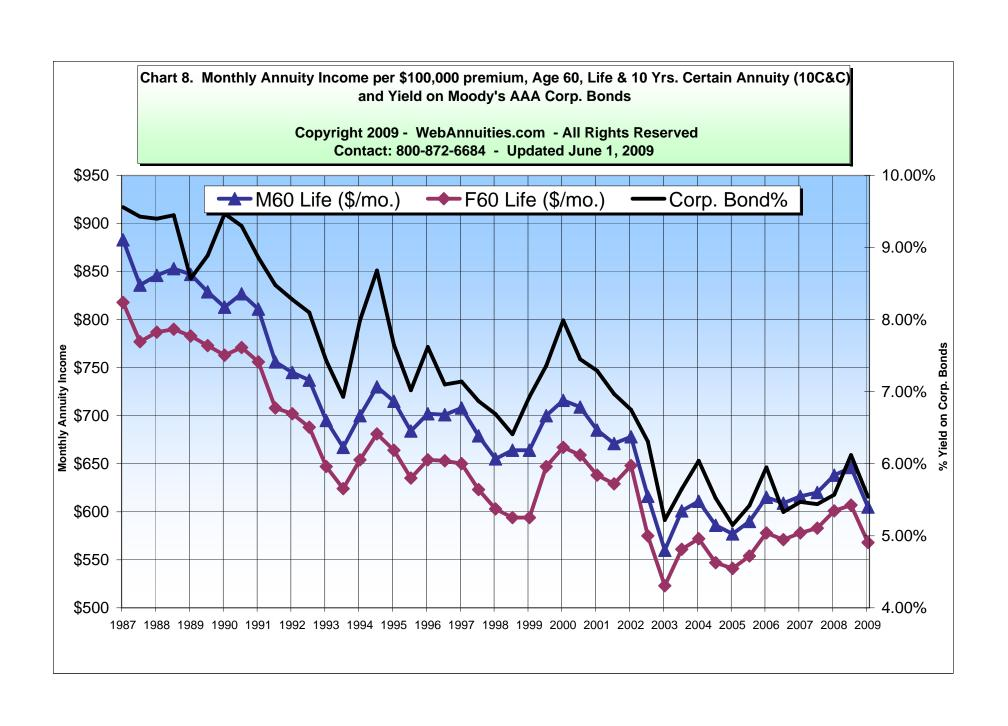


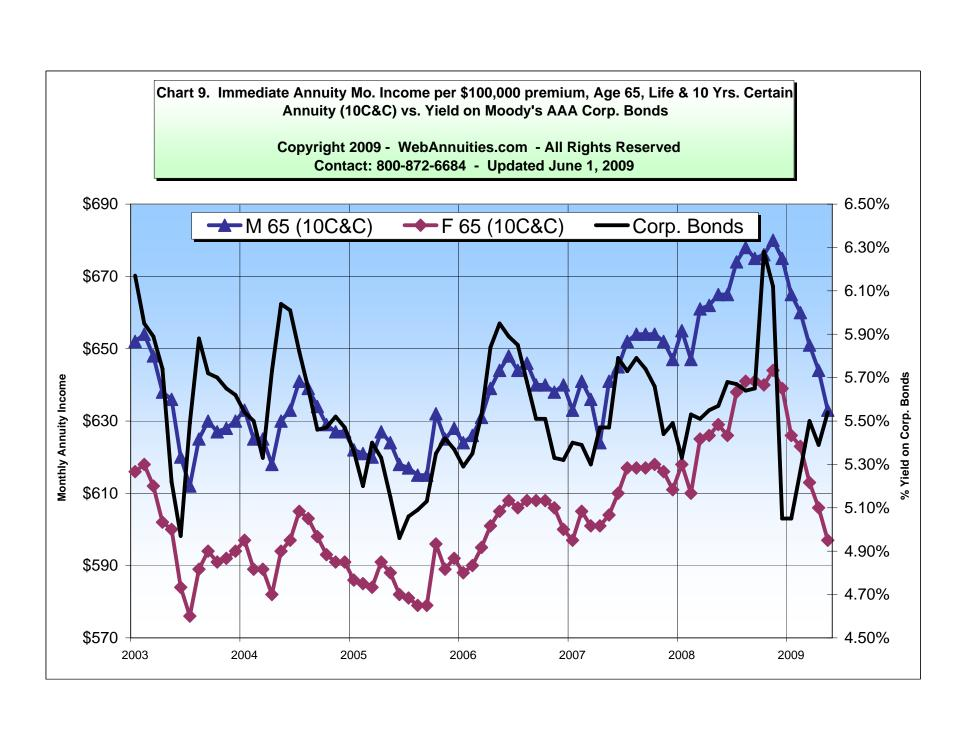


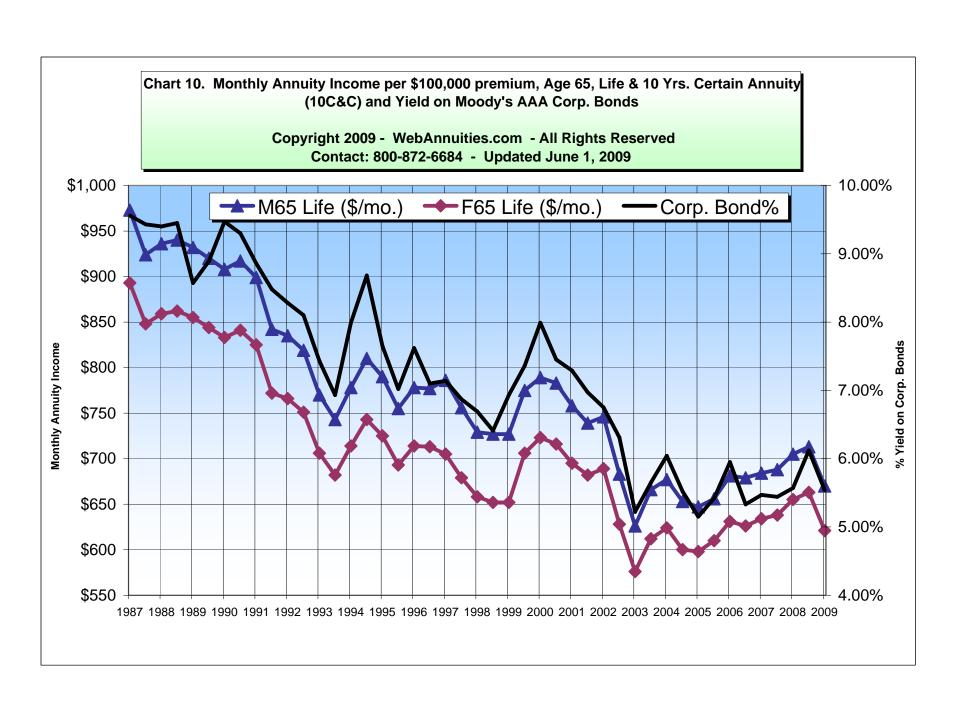
Copyright 2009 - WebAnnuities.com - All Rights Reserved Contact: 800-872-6684 - Updated June 1, 2009

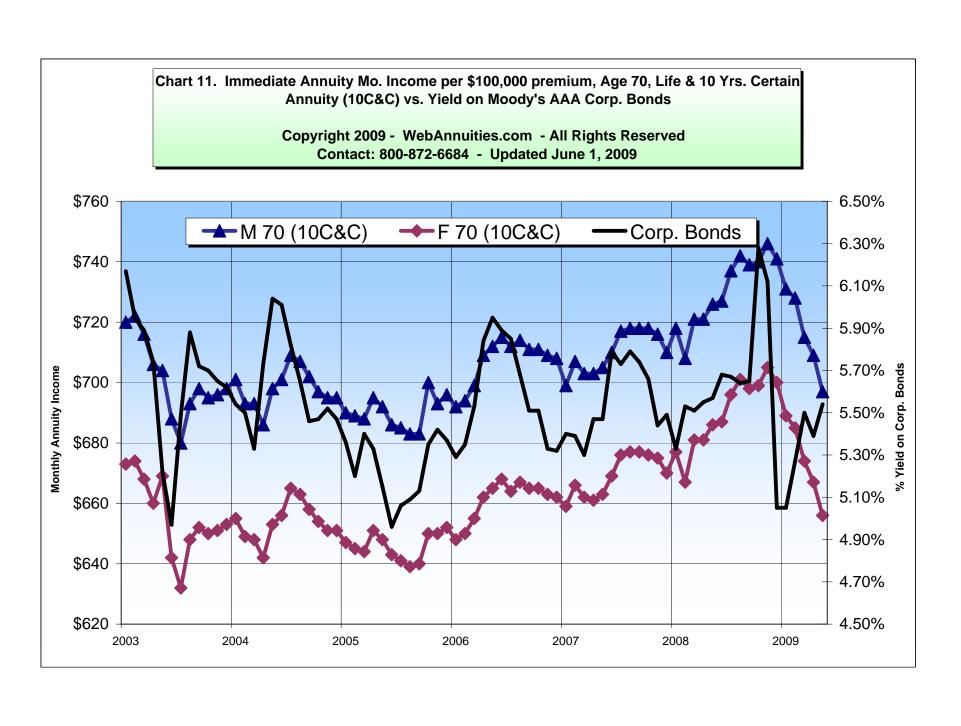


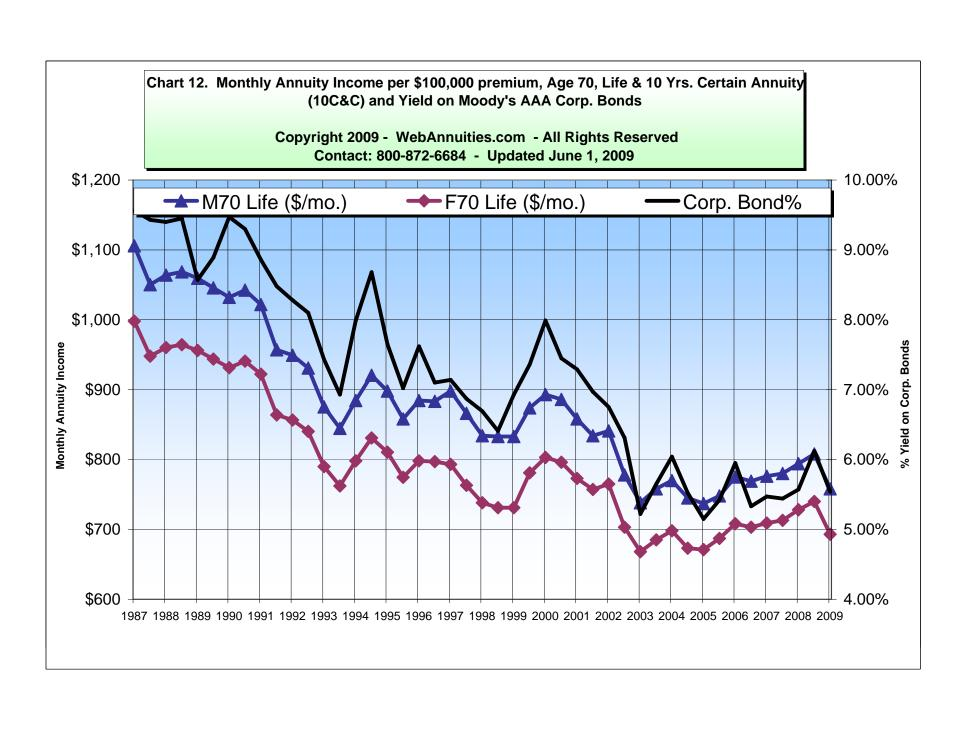


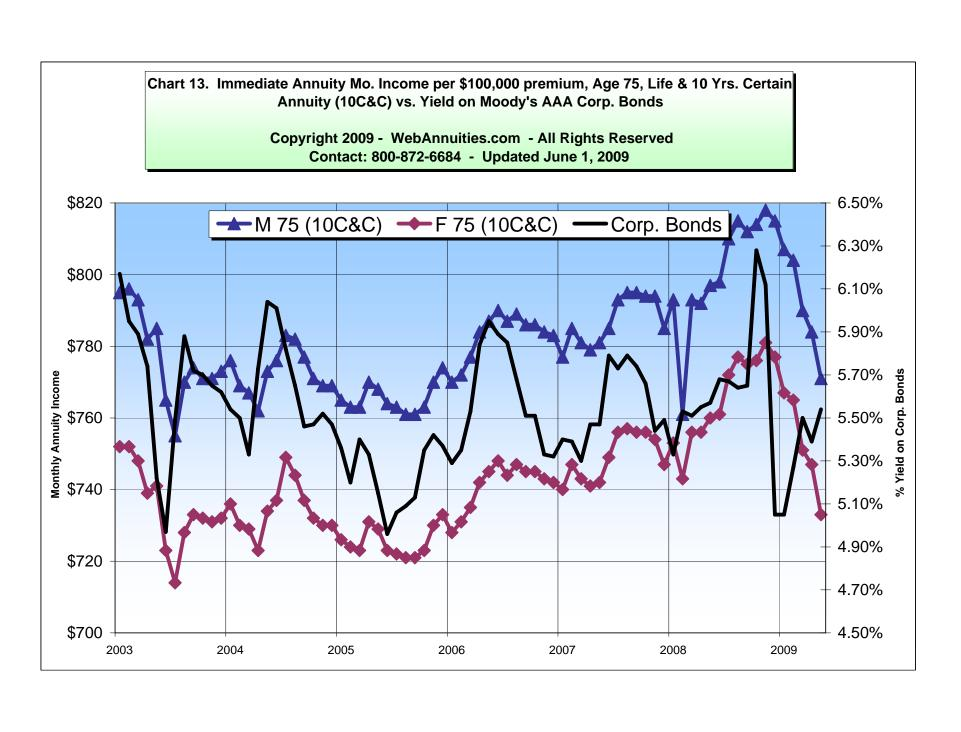


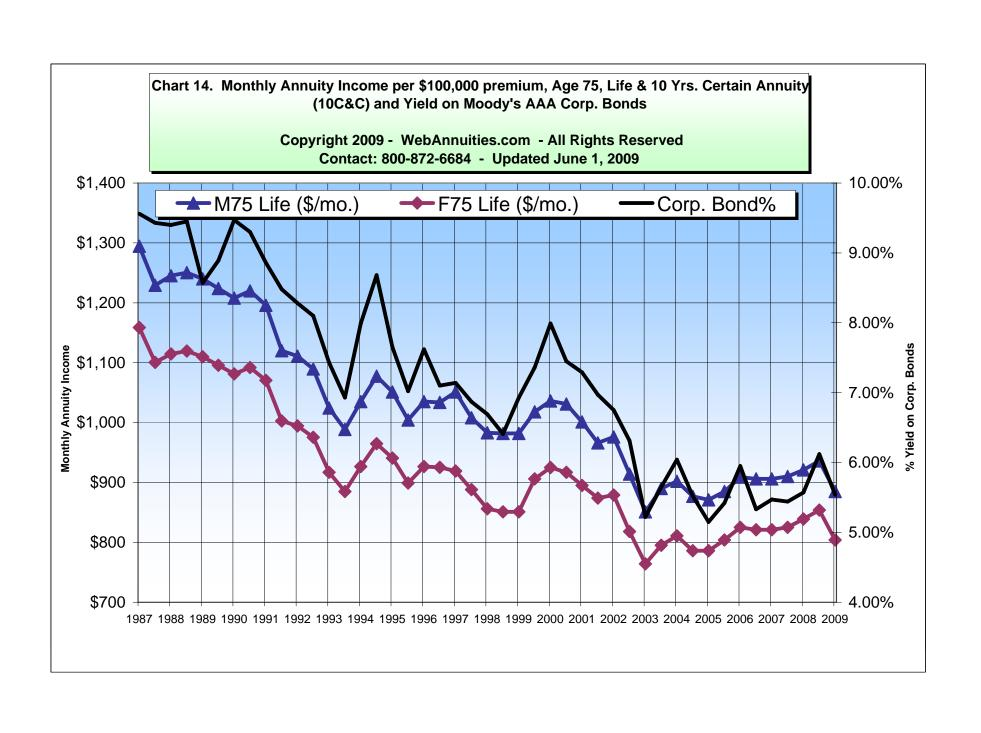












#### MYG (Multi-Year Guarantee) Annuity -- Sorted by Name of Insurance Company (Study # 1)

COMPARATIVE ANNUITY REPORT June 2009 Copyright 2009 WebAnnuities.com, Inc. All rights reserved.

Allanz Life A Dominator 10 B5 85 85 85 85 85 85 85 85 85 85 85 85 85		AM		M	aximum	Issue A	.ge	Minir	mum	Rate	Ir	nterest Ra	tes	Effective
Allanz Life A Dominator 5 85 85 85 85 85 85 85 85 85 85 85 85 85	Insurance Company	Best's	Plan Name	Owner	Owner	Annuit.	Annuit.	Prem	nium	Guarantee	1st	Yr. 1	Other	Annual
Allanz Life		Rating		NQ		NQ	Q	NQ		Period	Year	Bonus	Years	Yield
Allianz Life of NY	Allianz Life	Α	Dominator 5	85				\$25,000	\$25,000				3.00%	3.00%
Alliant Life of NY	Allianz Life	Α	Dominator 10	85	85	85	85	\$25,000	\$25,000	10	3.25%		3.25%	3.25%
American National A+ Palladium MYG Annuity 3 (100) 85 85 85 85 85 85 85 85 85 85 85 85 85	Allianz Life of NY	Α	Dominator Annuity 5	80	80	80	80	\$35,000	\$35,000	5	3.00%		3.00%	3.00%
American National A+ Palladium MYG Annuity 3 (100) 85 85 85 85 85 85 800 85 000 85 000 4 2,70% 2,70% 2,70% American National A+ Palladium MYG Annuity 4 (100) 85 85 85 85 85 85 85 85 85 85 85 85 85	Allianz Life of NY	Α	Dominator Annuity 10	80	80	80	80	\$35,000	\$35,000	10	3.25%		3.25%	3.25%
American National A+ Palladium MYG Annuity 4 (85 85 85 85 85,000 \$5,000 4 2,70% (2.70% American National A+ Palladium MYG Annuity 4 (100) 85 85 85 85 85 85,000 \$5,000 4 2,80% (2.20% 2.20% 2.80% American National A+ Palladium MYG Annuity 5 (100) 85 85 85 85 85 85 85,000 \$5,000 5 4,85% (1.00% 3.05% 3.25% American National A+ Palladium MYG Annuity 6 (100) 85 85 85 85 85 85,000 \$5,000 6 3,70% 3.05% 3.35% American National A+ Palladium MYG Annuity 6 (100) 85 85 85 85 85 85,000 \$5,000 6 3,70% 3.70% 3.70% American National A+ Palladium MYG Annuity 6 (100) 85 85 85 85 85 85,000 \$5,000 6 3,70% 3.70% 3.70% American National A+ Palladium MYG Annuity 6 (100) 85 85 85 85 85 85,000 \$5,000 6 3,70% 3.70% 3.70% American National A+ Palladium MYG Annuity 7 (100) 85 85 85 85 85 85,000 \$5,000 7 4,80% 1.00% 3.90% 4.04% American National A+ Palladium MYG Annuity 7 (100) 85 85 85 85 85 85,000 \$5,000 7 4,80% 1.00% 3.90% 4.04% American National A+ Palladium MYG Annuity 7 (100) 85 85 85 85 85 85 85,000 \$5,000 7 4,80% 1.00% 3.90% 4.04% American National A+ Palladium MYG Annuity 8 (100) 85 85 85 85 85 85 85 80,000 \$5,000 8 4,45% 4.25% American National A+ Palladium MYG Annuity 8 (100) 85 85 85 85 85 85 80,000 \$5,000 8 4,45% 4.25% American National A+ Palladium MYG Annuity 8 (100) 85 85 85 85 85 85 80,000 \$5,000 8 4,45% 4.25% American National A+ Palladium MYG Annuity 10 (100) 85 85 85 85 85 85,000 \$5,000 9 5,75% 2.00% 3.75% 3.97% American National A+ Palladium MYG Annuity 10 (100) 85 85 85 85 85 85,000 \$5,000 9 5,75% 2.00% 3.75% 3.97% American National A+ Palladium MYG Annuity 10 (100) 85 85 85 85 85 85 85,000 \$5,000 9 5,75% 2.00% 3.75% 3.97% American National A+ Palladium MYG Annuity 10 (100) 85 85 85 85 85 85,000 \$5,000 9 5,75% 2.00% 3.75% 3.97% American National A+ Palladium MYG Annuity 10 (100) 85 85 85 85 85 85 85,000 \$5,000 9 5,75% 2.00% 3.75% 3.97%	American National	A+	Palladium MYG Annuity 3	85	85	85	85	\$5,000	\$5,000	3	2.40%		2.40%	2.40%
American National A+ Palladium MYG Annuity 4 (100) 85 85 85 85 \$100,000 \$100,000 4 2,20% 2,80% 3,25% American National A+ Palladium MYG Annuity 5 (100) 85 85 85 85 85,000 \$5,000 5 4,15% 1,00% 3,15% 3,25% American National A+ Palladium MYG Annuity 6 (100) 85 85 85 85 85,000 \$5,000 5 4,15% 1,00% 3,15% 3,35% American National A+ Palladium MYG Annuity 6 (100) 85 85 85 85 85,000 \$5,000 6 3,70% 3,70% 3,70% American National A+ Palladium MYG Annuity 6 (100) 85 85 85 85 85,000 \$5,000 6 3,70% 3,80% 3,80% 3,80% American National A+ Palladium MYG Annuity 7 85 85 85 85 85,000 \$5,000 7 4,40% 1,00% 3,80% 3,	American National	A+	Palladium MYG Annuity 3 (100)	85	85	85	85	\$100,000	\$100,000	3	2.50%		2.50%	2.50%
American National A+ Palladium MYG Annuity 5   85   85   85   85   85.000   \$5,000   5   4.05%   1.00%   3.05%   3.25%   American National A+ Palladium MYG Annuity 6   85   85   85   85   85   85   85	American National	A+	Palladium MYG Annuity 4	85	85	85	85	\$5,000	\$5,000	4	2.70%		2.70%	2.70%
American National A+ Palladium MYG Annulty 5 (100) 85 85 85 85 100,000 \$100,000 5 4,15% 1,00% 3,15% 3,35% American National A+ Palladium MYG Annulty 6 (100) 85 85 85 85 85,000 \$5,000 6 3,70% 3,70% 3,70% 3,70% American National A+ Palladium MYG Annulty 7 85 85 85 85 85,000 \$5,000 7 4,80% 1,00% 3,80% 3,80% American National A+ Palladium MYG Annulty 7 85 85 85 85 85,000 \$5,000 7 4,80% 1,00% 3,80% 3,80% American National A+ Palladium MYG Annulty 7 85 85 85 85 85,000 \$5,000 7 4,80% 1,00% 3,80% 3,80% American National A+ Palladium MYG Annulty 8 85 85 85 85 85,000 \$5,000 85,000 85,000 \$6,000 \$7,00	American National	A+	Palladium MYG Annuity 4 (100)	85			85	\$100,000	\$100,000	4				
American National A+ Palladium MYG Annuity 6 85 85 85 85 85 85 800 \$5,000 \$6 3,70% \$3,70% \$3,70% American National A+ Palladium MYG Annuity 7 (100) 85 85 85 85 85 85 800 \$5,000 7 4,80% 1.00% 3.80% 3.80% 3.84% American National A+ Palladium MYG Annuity 7 (100) 85 85 85 85 85 85 85 800 \$5,000 7 4,80% 1.00% 3.80% 3.84% American National A+ Palladium MYG Annuity 7 (100) 85 85 85 85 85 85 85 800 85,000 7 4,80% 1.00% 3.80% 3.84% American National A+ Palladium MYG Annuity 8 (100) 85 85 85 85 85 85 85 800 85,000 8 4,15% 4.15% 4.15% American National A+ Palladium MYG Annuity 8 (100) 85 85 85 85 85 85 800 85,000 8 4,25% 4.15% 4.15% 4.15% American National A+ Palladium MYG Annuity 8 (100) 85 85 85 85 85 85 85 800 85,000 8 4,25% 4.25% 4.25% American National A+ Palladium MYG Annuity 9 (100) 85 85 85 85 85 85 800 9 9 5,65% 2.00% 3.65% 3.36% 3.97% American National A+ Palladium MYG Annuity 9 (100) 85 85 85 85 85 85 800 9 9 5,65% 2.00% 3.65% 3.36% 3.97% American National A+ Palladium MYG Annuity 10 85 85 85 85 85 85 800 9 9 5,65% 2.00% 3.65% 3.36% 3.97% American National A+ Palladium MYG Annuity 10 85 85 85 85 85 800 9 9 5,65% 2.00% 3.65% 3.36% 3.97	American National	A+	Palladium MYG Annuity 5	85		85		\$5,000	\$5,000	5	4.05%	1.00%	3.05%	3.25%
American National A+ Palladium MYG Annuity 6 (100) 85 85 85 85 85 85 000 \$5,000 7 4,80% 1.00% 3.80% 3.80% American National A+ Palladium MYG Annuity 7 (100) 85 85 85 85 85 85,000 \$5,000 7 4,80% 1.00% 3.80% 3.90% American National A+ Palladium MYG Annuity 8 85 85 85 85 85 85 000 \$5,000 7 4,80% 1.00% 3.80% 4.04% American National A+ Palladium MYG Annuity 8 85 85 85 85 85 85 000 \$5,000 8 4,15% 4.15% 4.15% 4.15% American National A+ Palladium MYG Annuity 9 85 85 85 85 85 000 \$5,000 8 4,12% 4.15% 4.15% American National A+ Palladium MYG Annuity 9 85 85 85 85 85 85 000 \$5,000 8 4,12% 4.15% 4.15% American National A+ Palladium MYG Annuity 9 85 85 85 85 85 85 000 \$5,000 9 5,65% 2.00% 3.65% 3.87% American National A+ Palladium MYG Annuity 9 85 85 85 85 85 85 85 000 \$5,000 9 5,65% 2.00% 3.65% 3.87% American National A+ Palladium MYG Annuity 10 (100) 85 85 85 85 85 85 85 000 9 5,5000 9 5,65% 2.00% 3.75% 3.97% American National A+ Palladium MYG Annuity 10 (100) 85 85 85 85 85 85 85 000 0 5,000 9 5,65% 2.00% 3.75% 3.97% American National A+ Palladium MYG Annuity 10 (100) 85 85 85 85 85 85 85 85 000 0 5,000 10 5,00% 1,00% 4,10% 4,10% American National A+ Palladium MYG Annuity 10 (100) 85 85 85 85 85 85 85 000 0 5,000 10 5,00% 1,00% 4,10	American National	A+	Palladium MYG Annuity 5 (100)	85	85	85	85	\$100,000	\$100,000	5	4.15%	1.00%	3.15%	3.35%
American National A+ Palladium MYG Annuity 7 (100) 85 85 85 85 85 85 8000 7 4 8.0% 1.00% 3.80% 3.94% American National A+ Palladium MYG Annuity 8 85 85 85 85 85 85 85 8000 7 4 4.90% 1.00% 3.80% 4.04% American National A+ Palladium MYG Annuity 8 85 85 85 85 85 85 85 85 85 85 85 85 8	American National	A+	Palladium MYG Annuity 6	85	85	85	85	\$5,000	\$5,000	6	3.70%		3.70%	3.70%
American National A+ Palladium MYG Annuity 7 (100) 85 85 85 85 85 85 85 85 85 85 85 85 85	American National	A+	Palladium MYG Annuity 6 (100)	85	85	85	85	\$100,000	\$100,000	6	3.80%		3.80%	3.80%
American National A+ Palladium MYG Annuity 8   85   85   85   85   85   85   85	American National	A+	Palladium MYG Annuity 7	85	85	85	85	\$5,000	\$5,000	7	4.80%	1.00%	3.80%	3.94%
American National A+ Palladium MYG Annuity 8 (100) 85 85 85 85 85 85 85 85 85 85 85 85 85	American National	A+	Palladium MYG Annuity 7 (100)	85	85	85	85	\$100,000	\$100,000	7	4.90%	1.00%	3.90%	4.04%
American National A+ Palladium MYG Annuity 9 85 85 85 85 85 85 000 \$5,000 9 5.65% 2.00% 3.65% 3.87% American National A+ Palladium MYG Annuity 9 (100) 85 85 85 85 \$5,000 \$5,000 9 5.75% 2.00% 3.75% 3.97% American National A+ Palladium MYG Annuity 10 85 85 85 85 \$100,000 \$100,000 9 5.75% 2.00% 3.75% 3.97% American National A+ Palladium MYG Annuity 10 (100) 85 85 85 85 \$100,000 \$100,000 10 5.00% 1.00% 4.10% American National A+ Palladium MYG Annuity 10 (100) 85 85 85 85 \$100,000 \$100,000 10 5.00% 1.00% 4.10% 4.20% EquiTrust Life A Certainty 5 90 90 90 90 \$10,000 \$100,000 10 5.10% 1.00% 4.10% 4.20% EquiTrust Life A Certainty 6 90 90 90 90 \$10,000 \$100,000 6 4.75% 1.00% 3.75% 3.75% EquiTrust Life A Certainty 8 90 90 90 90 \$10,000 \$10,000 8 4.75% 1.00% 3.75% 3.75% EquiTrust Life A Certainty 8 90 90 90 90 \$10,000 \$10,000 8 4.75% 1.00% 3.75% 3.75% EquiTrust Life A Certainty 8 90 90 90 90 \$10,000 \$10,000 8 4.75% 1.00% 3.75% 3.05% 1.0000 1.0000 1.00	American National	A+	Palladium MYG Annuity 8	85	85	85	85	\$5,000	\$5,000	8	4.15%		4.15%	4.15%
American National A+ Palladium MYG Annuity 9 (100) 85 85 85 85 85 85 85 85 800,000 \$10,000 9 5.75% 2,00% 3,75% 3,97% American National A+ Palladium MYG Annuity 10 (100) 85 85 85 85 \$5,000 \$5,000 10 5.00% 1.00% 4.00% 4.10% American National A+ Palladium MYG Annuity 10 (100) 85 85 85 85 \$100,000 \$100,000 10 5.10% 1.00% 4.00% 4.20% Equi Trust Life A Certainty 5 90 90 90 90 90 \$10,000 \$10,000 5 3.75% 3.75% 3.75% 200 \$1.0000 \$1.0000 \$1.0000 \$1.0000 \$1.0000 \$1.0000 \$1.0000 \$1.0000 \$1.0000 \$1.0000 \$1.	American National	A+	Palladium MYG Annuity 8 (100)	85	85	85	85	\$100,000	\$100,000	8	4.25%		4.25%	4.25%
American National A+ Palladium MYG Annuity 10 85 85 85 85 85 85 85 85 85 85 85 85 85	American National	A+	Palladium MYG Annuity 9	85	85	85	85	\$5,000	\$5,000	9	5.65%	2.00%	3.65%	3.87%
American National A+ Palladium MYG Annuity 10 85 85 85 85 85 85 85 85 85 85 85 85 85	American National	A+	Palladium MYG Annuity 9 (100)	85	85	85	85	\$100,000	\$100,000	9	5.75%	2.00%	3.75%	3.97%
EquiTrust Life	American National	A+	, ,	85	85	85	85	\$5,000	\$5,000	10	5.00%	1.00%	4.00%	4.10%
EquiTrust Life	American National	A+	Palladium MYG Annuity 10 (100)	85	85	85	85	\$100,000	\$100,000	10	5.10%	1.00%	4.10%	4.20%
EquiTrust Life	EquiTrust Life	Α	Certainty 5	90	90	90	90	\$10,000	\$10,000	5	3.75%		3.75%	3.75%
EquiTrust Life	EquiTrust Life	Α	Certainty 6	90	90	90	90	\$10,000	\$10,000	6	4.75%	1.00%	3.75%	3.92%
EquiTrust Life	EquiTrust Life	Α	Certainty 8	90	90	90	90	\$10,000	\$10,000	8	4.75%		4.75%	4.75%
Integrity Life Insurance	EquiTrust Life	Α	Certainty 10	90	90	90	90	\$10,000	\$10,000	10	5.00%		5.00%	5.00%
Integrity Life Insurance	Integrity Life Insurance	A++	Momentum Advantage 5	86	86	86	86	\$20,000	\$20,000	5	3.65%	0.75%	2.90%	3.05%
Lincoln Benefit Life	Integrity Life Insurance	A++	Momentum Advantage 7	85	85	85	85	\$20,000	\$20,000	7	4.45%	0.75%	3.70%	3.81%
Lincoln Benefit Life	Integrity Life Insurance	A++	Momentum Advantage 10	85	85	85	85	\$20,000	\$20,000	10	4.80%	0.75%	4.05%	4.12%
Lincoln Benefit Life	Lincoln Benefit Life	A+r	Tactician Plus 6	90	90	90	90	\$5,000	\$10,000	6	4.20%	1.50%	2.70%	2.95%
Lincoln Benefit Life	Lincoln Benefit Life	A+r	Tactician Plus 6 (100k)	90	90	90	90	\$100,000	\$100,000	6	5.20%	1.50%	2.70%	3.11%
MetLife Investors USA         A+         FA-Fixed Annuity         90         90         90         90         \$5,000         \$5,000         \$5,000         \$3.00%         3.00%         3.00%           MetLife Investors USA         A+         FA-Fixed Annuity (25k)         90         90         90         90         \$5,000         \$5,000         \$5         3.25%         3.25%         3.25%           MetLife Investors USA         A+         FA-Fixed Annuity         90         90         90         \$5,000         \$5,000         7         3.00%         3.00%         3.00%           MetLife Investors USA         A+         FA-Fixed Annuity (25k)         90         90         90         90         \$5,000         \$5,000         7         3.25%         3.25%         3.25%           MetLife Investors USA         A+         FA-Fixed Annuity         90         90         90         90         \$5,000         \$5,000         7         3.25%         3.25%         3.25%           MetLife Investors USA         A+         FA-Fixed Annuity (25k)         90         90         90         \$5,000         \$5,000         10         3.40%         3.40%         3.40%         3.65%         3.65%         3.65%         3.65%	Lincoln Benefit Life	A+r	Tactician Plus 9	90	90	90	90	\$5,000	\$10,000	9	5.20%	1.50%	3.70%	3.87%
MetLife Investors USA         A+         FA-Fixed Annuity (25k)         90         90         90         \$25,000         \$25,000         \$5,000         \$5,000         \$3,00%         \$3,25%	Lincoln Benefit Life	A+r	Tactician Plus 9 (100k)	90	90	90	90	\$100,000	\$100,000	9	6.20%	2.50%	3.70%	3.97%
MetLife Investors USA         A+         FA-Fixed Annuity (25k)         90         90         90         \$25,000         \$25,000         \$5         3.25%         3.25%         3.25%           MetLife Investors USA         A+         FA-Fixed Annuity         90         90         90         \$5,000         \$5,000         7         3.00%         3.00%         3.00%           MetLife Investors USA         A+         FA-Fixed Annuity (25k)         90         90         90         90         \$5,000         \$5,000         7         3.25%         3.25%         3.25%           MetLife Investors USA         A+         FA-Fixed Annuity         90         90         90         90         \$5,000         \$5,000         10         3.40%         3.40%         3.40%           MetLife Investors USA         A+         FA-Fixed Annuity         90         90         90         90         \$5,000         \$5,000         10         3.40%         3.40%         3.40%           MetLife Investors USA         A+         FA-Fixed Annuity         90         90         90         90         \$25,000         \$25,000         10         3.65%         3.65%         3.65%         3.65%         3.65%         3.65%         3.65%         3.	MetLife Investors USA	A+	FA-Fixed Annuity	90	90	90	90	\$5,000	\$5,000	5	3.00%		3.00%	3.00%
MetLife Investors USA         A+         FA-Fixed Annuity (25k)         90         90         90         90         \$25,000         \$25,000         7         3.25%         3.25%         3.25%           MetLife Investors USA         A+         FA-Fixed Annuity         90         90         90         90         \$5,000         \$5,000         10         3.40%         3.40%         3.40%           MetLife Investors USA         A+         FA-Fixed Annuity (25k)         90         90         90         90         \$5,000         \$5,000         10         3.65%         3.05%         3.05%         3.05%         3.05%         3.05%         3.05%         3.05%         3.05%         3.05%         3.05%         3.05%         3.05%         3.05%         3.05% </td <td>MetLife Investors USA</td> <td>A+</td> <td>FA-Fixed Annuity (25k)</td> <td>90</td> <td>90</td> <td>90</td> <td>90</td> <td>\$25,000</td> <td>\$25,000</td> <td>5</td> <td>3.25%</td> <td></td> <td>3.25%</td> <td>3.25%</td>	MetLife Investors USA	A+	FA-Fixed Annuity (25k)	90	90	90	90	\$25,000	\$25,000	5	3.25%		3.25%	3.25%
MetLife Investors USA         A+         FA-Fixed Annuity         90         90         90         90         \$5,000         \$5,000         10         3.40%         3.40%         3.40%           MetLife Investors USA         A+         FA-Fixed Annuity (25k)         90         90         90         90         \$25,000         \$25,000         10         3.65%         3.65%         3.65%           National Integrity Life Insurance         A++         Momentum Advantage 4         86         86         86         86         \$20,000         \$20,000         4         3.30%         0.75%         2.55%         2.74%           National Integrity Life Insurance         A++         Momentum Advantage 5         86         86         86         \$20,000         \$20,000         5         3.65%         0.75%         2.90%         3.05%           National Integrity Life Insurance         A++         Momentum Advantage 7         85         85         85         \$20,000         \$20,000         7         4.35%         0.75%         3.60%         3.71%           OM Financial LIC (F&G)         A         Fidelity Platinum 5 (CT,NC,OK)         90         90         90         \$5,000         \$2,000         5         3.10%         3.10%         3.10% </td <td>MetLife Investors USA</td> <td>A+</td> <td>FA-Fixed Annuity</td> <td>90</td> <td>90</td> <td>90</td> <td>90</td> <td>\$5,000</td> <td>\$5,000</td> <td>7</td> <td>3.00%</td> <td></td> <td>3.00%</td> <td>3.00%</td>	MetLife Investors USA	A+	FA-Fixed Annuity	90	90	90	90	\$5,000	\$5,000	7	3.00%		3.00%	3.00%
MetLife Investors USA         A+         FA-Fixed Annuity (25k)         90         90         90         90         \$25,000         \$25,000         \$10         \$3.65%         \$3.65%         \$3.65%           National Integrity Life Insurance         A++         Momentum Advantage 4         86         86         86         86         \$20,000         \$20,000         4         3.30%         0.75%         2.55% <b>2.74%</b> National Integrity Life Insurance         A++         Momentum Advantage 5         86         86         86         86         \$20,000         \$20,000         5         3.65%         0.75%         2.90% <b>3.05%</b> National Integrity Life Insurance         A++         Momentum Advantage 7         85         85         85         \$20,000         \$20,000         7         4.35%         0.75%         2.90% <b>3.71%</b> OM Financial LIC (F&G)         A         Fidelity Platinum 5         90         90         90         90         \$5,000         \$2,000         5         3.10%         3.10% <b>3.10%</b>	MetLife Investors USA	A+	FA-Fixed Annuity (25k)	90	90	90	90	\$25,000	\$25,000	7	3.25%		3.25%	3.25%
National Integrity Life Insurance         A++         Momentum Advantage 4         86	MetLife Investors USA	A+	FA-Fixed Annuity	90	90	90	90	\$5,000	\$5,000	10	3.40%		3.40%	3.40%
National Integrity Life Insurance         A++         Momentum Advantage 4         86	MetLife Investors USA	A+	FA-Fixed Annuity (25k)	90	90	90	90			10	3.65%		3.65%	3.65%
National Integrity Life Insurance         A++         Momentum Advantage 5         86         86         86         86         86         86         \$20,000         \$20,000         \$5         3.65%         0.75%         2.90%         3.05%           National Integrity Life Insurance         A++         Momentum Advantage 7         85         85         85         \$20,000         \$20,000         7         4.35%         0.75%         3.60%         3.71%           OM Financial LIC (F&G)         A         Fidelity Platinum 5         90         90         90         90         \$5,000         \$2,000         5         3.25%         3.25%         3.25%           OM Financial LIC (F&G)         A         Fidelity Platinum 5 (CT,NC,OK)         90         90         90         \$5,000         \$2,000         5         3.10%         3.10%         3.10%	National Integrity Life Insurance	A++	Momentum Advantage 4	86						4		0.75%		
National Integrity Life Insurance         A++         Momentum Advantage 7         85         85         85         85         \$20,000         \$20,000         7         4.35%         0.75%         3.60%         3.71%           OM Financial LIC (F&G)         A         Fidelity Platinum 5         90         90         90         90         \$5,000         \$2,000         5         3.25%         3.25%         3.25%           OM Financial LIC (F&G)         A         Fidelity Platinum 5 (CT,NC,OK)         90         90         90         \$5,000         \$2,000         5         3.10%         3.10%         3.10%	National Integrity Life Insurance	A++	Momentum Advantage 5	86	86	86	86	\$20,000	\$20,000	5	3.65%	0.75%		3.05%
OM Financial LIC (F&G)         A         Fidelity Platinum 5         90         90         90         90         \$5,000         \$2,000         5         3.25%         3.25%         3.25%           OM Financial LIC (F&G)         A         Fidelity Platinum 5 (CT,NC,OK)         90         90         90         \$5,000         \$2,000         5         3.10%         3.10%         3.10%	National Integrity Life Insurance	A++	_	85	85	85	85	\$20,000	\$20,000	7		0.75%	3.60%	3.71%
OM Financial LIC (F&G)         A         Fidelity Platinum 5 (CT,NC,OK)         90         90         90         \$5,000         \$2,000         5         3.10%         3.10%	OM Financial LIC (F&G)	Α		90	90	90	90	\$5,000	\$2,000	5				3.25%
	OM Financial LIC (F&G)	Α	Fidelity Platinum 5 (CT,NC,OK)	90	90	90	90			5				3.10%
	OM Financial LIC (F&G)	Α		90	90	90	90			5	4.00%	1.00%		3.20%

# MYG (Multi-Year Guarantee) Annuity -- Sorted by Name of Insurance Company (Study # 1) COMPARATIVE ANNUITY REPORT June 2009 Copyright 2009 WebAnnuities.com, Inc. All rights reserved.

	AM		M	aximum	Issue A	ge	Minimum		Rate	Interest Rates			Effective
Insurance Company	Best's	Plan Name	Owner	Owner	Annuit.	Annuit.	Prem	nium	Guarantee	1st	Yr. 1	Other	Annual
	Rating		NQ	Q	NQ	Q	NQ	Q	Period	Year	Bonus	Years	Yield
OM Financial LIC (F&G)	Α	Fidelity Platinum 7	90	90	90	90	\$5,000	\$2,000	7	3.75%		3.75%	3.75%
OM Financial LIC (F&G)	Α	Platinum Plus 7	90	90	90	90	\$5,000	\$2,000	7	4.25%	1.00%	3.25%	3.39%

## MYG (Multi-Year Guarantee) Annuity -- Sorted by Rate Guarantee Period & Effective Annual Yield (Study # 2) COMPARATIVE ANNUITY REPORT June 2009 Copyright 2009 WebAnnuities.com, Inc. All rights reserved.

	AM		M	aximum	Issue A	\ge	Minii	mum	Rate	Ir	nterest Ra	tes	Effective
Insurance Company	Best's	Plan Name	Owner	Owner	Annuit.	Annuit.	Pren	nium	Guarantee	1st	Yr. 1	Other	Annual
	Rating		NQ	Q	NQ	Q	NQ	Q	Period	Year	Bonus	Years	Yield
American National	A+	Palladium MYG Annuity 3 (100)	85	85	85	85	\$100,000	\$100,000	3	2.50%		2.50%	2.50%
American National	A+	Palladium MYG Annuity 3	85	85	85	85	\$5,000	\$5,000	3	2.40%		2.40%	2.40%
American National	A+	Palladium MYG Annuity 4 (100)	85	85	85	85	\$100,000	\$100,000	4	2.80%		2.80%	2.80%
National Integrity Life Insurance	A++	Momentum Advantage 4	86	86	86	86	\$20,000	\$20,000	4	3.30%	0.75%	2.55%	2.74%
American National	A+	Palladium MYG Annuity 4	85	85	85	85	\$5,000	\$5,000	4	2.70%		2.70%	2.70%
EquiTrust Life	Α	Certainty 5	90	90	90	90	\$10,000	\$10,000	5	3.75%		3.75%	3.75%
American National	A+	Palladium MYG Annuity 5 (100)	85	85	85	85	\$100,000	\$100,000	5	4.15%	1.00%	3.15%	3.35%
American National	A+	Palladium MYG Annuity 5	85	85	85	85	\$5,000	\$5,000	5	4.05%	1.00%	3.05%	3.25%
MetLife Investors USA	A+	FA-Fixed Annuity (25k)	90	90	90	90	\$25,000	\$25,000	5	3.25%		3.25%	3.25%
OM Financial LIC (F&G)	Α	Fidelity Platinum 5	90	90	90	90	\$5,000	\$2,000	5	3.25%		3.25%	3.25%
OM Financial LIC (F&G)	Α	Platinum Plus 5	90	90	90	90	\$5,000	\$2,000	5	4.00%	1.00%	3.00%	3.20%
OM Financial LIC (F&G)	Α	Fidelity Platinum 5 (CT,NC,OK)	90	90	90	90	\$5,000	\$2,000	5	3.10%		3.10%	3.10%
Integrity Life Insurance	A++	Momentum Advantage 5	86	86	86	86	\$20,000	\$20,000	5	3.65%	0.75%	2.90%	3.05%
National Integrity Life Insurance	A++	Momentum Advantage 5	86	86	86	86	\$20,000	\$20,000	5	3.65%	0.75%	2.90%	3.05%
Allianz Life	Α	Dominator 5	85	85	85	85	\$25,000	\$25,000	5	3.00%		3.00%	3.00%
Allianz Life of NY	Α	Dominator Annuity 5	80	80	80	80	\$35,000	\$35.000	5	3.00%		3.00%	3.00%
MetLife Investors USA	A+	FA-Fixed Annuity	90	90	90	90	\$5,000	\$5,000	5	3.00%		3.00%	3.00%
EquiTrust Life	Α	Certainty 6	90	90	90	90	\$10,000	\$10,000	6	4.75%	1.00%	3.75%	3.92%
American National	A+	Palladium MYG Annuity 6 (100)	85	85	85	85	\$100,000	\$100,000	6	3.80%		3.80%	3.80%
American National	A+	Palladium MYG Annuity 6	85	85	85	85	\$5.000	\$5.000	6	3.70%		3.70%	3.70%
Lincoln Benefit Life	A+r	Tactician Plus 6 (100k)	90	90	90	90	\$100,000	\$100,000	6	5.20%	1.50%	2.70%	3.11%
Lincoln Benefit Life	A+r	Tactician Plus 6	90	90	90	90	\$5,000	\$10,000	6	4.20%	1.50%	2.70%	2.95%
American National	A+	Palladium MYG Annuity 7 (100)	85	85	85	85	\$100.000	\$100.000	7	4.90%	1.00%	3.90%	4.04%
American National	A+	Palladium MYG Annuity 7	85	85	85	85	\$5.000	\$5,000	7	4.80%	1.00%	3.80%	3.94%
Integrity Life Insurance	A++	Momentum Advantage 7	85	85	85	85	\$20,000	\$20,000	7	4.45%	0.75%	3.70%	3.81%
OM Financial LIC (F&G)	Α	Fidelity Platinum 7	90	90	90	90	\$5,000	\$2,000	7	3.75%		3.75%	3.75%
National Integrity Life Insurance	A++	Momentum Advantage 7	85	85	85	85	\$20,000	\$20,000	7	4.35%	0.75%	3.60%	3.71%
OM Financial LIC (F&G)	Α	Platinum Plus 7	90	90	90	90	\$5,000	\$2,000	7	4.25%	1.00%	3.25%	3.39%
MetLife Investors USA	A+	FA-Fixed Annuity (25k)	90	90	90	90	\$25,000	\$25,000	7	3.25%	110070	3.25%	3.25%
MetLife Investors USA	A+	FA-Fixed Annuity	90	90	90	90	\$5,000	\$5,000	7	3.00%		3.00%	3.00%
EquiTrust Life	Α	Certainty 8	90	90	90	90	\$10,000	\$10.000	8	4.75%		4.75%	4.75%
American National	A+	Palladium MYG Annuity 8 (100)	85	85	85	85	\$100,000	\$100,000	8	4.25%		4.25%	4.25%
American National	A+	Palladium MYG Annuity 8	85	85	85	85	\$5,000	\$5,000	8	4.15%		4.15%	4.15%
American National	A+	Palladium MYG Annuity 9 (100)	85	85	85	85	\$100,000	\$100,000	9	5.75%	2.00%	3.75%	3.97%
Lincoln Benefit Life	A+r	Tactician Plus 9 (100k)	90	90	90	90	\$100.000	\$100,000	9	6.20%	2.50%	3.70%	3.97%
American National	A+	Palladium MYG Annuity 9	85	85	85	85	\$5,000	\$5,000	9	5.65%	2.00%	3.65%	3.87%
Lincoln Benefit Life	A+r	Tactician Plus 9	90	90	90	90	\$5,000	\$10.000	9	5.20%	1.50%	3.70%	3.87%
EquiTrust Life	A	Certainty 10	90	90	90	90	\$10,000	\$10,000	10	5.00%	1.0070	5.00%	5.00%
American National	A+	Palladium MYG Annuity 10 (100)	85	85	85	85	\$100,000	\$100,000	10	5.10%	1.00%	4.10%	4.20%
Integrity Life Insurance	A++	Momentum Advantage 10	85	85	85	85	\$20,000	\$20,000	10	4.80%	0.75%	4.05%	4.12%
American National	A+	Palladium MYG Annuity 10	85	85	85	85	\$5,000	\$5,000	10	5.00%	1.00%	4.00%	4.10%
MetLife Investors USA	A+	FA-Fixed Annuity (25k)	90	90	90	90	\$25,000	\$25.000	10	3.65%	1.0070	3.65%	3.65%
MetLife Investors USA	A+	FA-Fixed Annuity	90	90	90	90	\$5,000	\$5,000	10	3.40%		3.40%	3.40%
INICILIIE IIIVESIUIS USA	A+	I V-1 IYEN WILLIAM	90	90	90	90	φ5,000	φ5,000	10	3.40%	<u> </u>	3.40%	J.4U%

## MYG (Multi-Year Guarantee) Annuity -- Sorted by Rate Guarantee Period & Effective Annual Yield (Study # 2) COMPARATIVE ANNUITY REPORT June 2009 Copyright 2009 WebAnnuities.com, Inc. All rights reserved.

AM			Ma	aximum	Issue A	ge	Minimum		Rate Interest Rates		es	Effective	
Insurance Company	Best's	Plan Name	Owner	Owner	Annuit.	Annuit.	Prem	nium	Guarantee	1st	Yr. 1	Other	Annual
	Rating		NQ	Q	NQ	Q	NQ	Q	Period	Year	Bonus	Years	Yield
Allianz Life	Α	Dominator 10	85	85	85	85	\$25,000	\$25,000	10	3.25%		3.25%	3.25%
Allianz Life of NY	Α	Dominator Annuity 10	80	80	80	80	\$35,000	\$35,000	10	3.25%		3.25%	3.25%

### SPIA (Single Premium Immediate Annuity) Age 60 -- Sorted by Name of Insurance Company (Study # 3) COMPARATIVE ANNUITY REPORT June 2009 Copyright 2009 WebAnnuities.com, Inc. All rights reserved.

	SPIA Age 60 - MALE Single Life with No Beneficiary			SPIA Age 60 - MALE Single Life with 10 Years Certa	in
		Average=			Average=
		5.98			5.85
	Company/Program	Male Factor		Company/Program	Male Factor
1	Allianz Life Ins Co of N.A.	5.70	1	Allianz Life Ins Co of N.A.	5.60
2	American National Ins Co	6.07	2	American National Ins Co	5.94
3	Genworth Financial	5.80	3	Genworth Financial	5.68
4	Genworth New York	5.80	4	Genworth New York	5.68
5	Integrity Life Insurance	5.99	5	Integrity Life Insurance	5.86
6	Kansas City Life Ins Co	6.14	6	Kansas City Life Ins Co	6.01
7	Lincoln Benefit Life Company	6.08	7	Lincoln Benefit Life Company	5.92
8	MetLife Investors	6.10	8	MetLife Investors	5.94
9	National Integrity Life	5.99	9	National Integrity Life	5.86
10	Presidential Life Ins Co	6.09	10	Presidential Life Ins Co	5.94
11	United of Omaha	5.99	11	United of Omaha	5.91

	SPIA Age 60 - FEMALE Single Life with No Beneficiary			SPIA Age 60 - FEMALE Single Life with 10 Years Certain	
	Single Life with No Beneficiary	Average= 5.62		Single Life with 10 rears Certain	Average=
	Company/Program	Female Factor		Company/Program	Female Factor
1	Allianz Life Ins Co of N.A.	5.34	1	Allianz Life Ins Co of N.A.	5.28
2	American National Ins Co	5.70	2	American National Ins Co	5.63
3	Genworth Financial	5.49	3	Genworth Financial	5.41
4	Genworth New York	5.49	4	Genworth New York	5.41
5	Integrity Life Insurance	5.68	5	Integrity Life Insurance	5.61
6	Kansas City Life Ins Co	5.74	6	Kansas City Life Ins Co	5.67
7	Lincoln Benefit Life Company	5.70	7	Lincoln Benefit Life Company	5.59
8	MetLife Investors	5.71	8	MetLife Investors	5.63
9	National Integrity Life	5.68	9	National Integrity Life	5.61
10	Presidential Life Ins Co	5.66	10	Presidential Life Ins Co	5.58
11	United of Omaha	5.67	11	United of Omaha	5.63

# SPIA (Single Premium Immediate Annuity) Age 60 -- Sorted by Rate Factor (Study # 4) COMPARATIVE ANNUITY REPORT June 2009 Copyright 2009 WebAnnuities.com, Inc. All rights reserved.

	SPIA Age 60 - MALE Single Life with No Beneficiary			SPIA Age 60 - MALE Single Life with 10 Years Certain	
	Single Life with No Belleholary	Average= 5.98		Single Life with 10 Tears Certain	Average= 5.85
	Company/Program	Male Factor		Company/Program	Male Factor
1	Kansas City Life Ins Co	6.14	1	Kansas City Life Ins Co	6.01
2	MetLife Investors	6.10	2	American National Ins Co	5.94
3	Presidential Life Ins Co	6.09	3	MetLife Investors	5.94
4	Lincoln Benefit Life Company	6.08	4	Presidential Life Ins Co	5.94
5	American National Ins Co	6.07	5	Lincoln Benefit Life Company	5.92
6	Integrity Life Insurance	5.99	6	United of Omaha	5.91
7	National Integrity Life	5.99	7	Integrity Life Insurance	5.86
8	United of Omaha	5.99	8	National Integrity Life	5.86
9	Genworth Financial	5.80	9	Genworth Financial	5.68
10	Genworth New York	5.80	10	Genworth New York	5.68
11	Allianz Life Ins Co of N.A.	5.70	11	Allianz Life Ins Co of N.A.	5.60

	SPIA Age 60 - FEMALE Single Life with No Beneficiary			SPIA Age 60 - FEMALE Single Life with 10 Years Certain	
	,	Average= 5.62		•	Average= 5.55
	Company/Program	Female Factor		Company/Program	Female Factor
1	Kansas City Life Ins Co	5.74	1	Kansas City Life Ins Co	5.67
2	MetLife Investors	5.71	2	American National Ins Co	5.63
3	American National Ins Co	5.70	3	MetLife Investors	5.63
4	Lincoln Benefit Life Company	5.70	4	United of Omaha	5.63
5	Integrity Life Insurance	5.68	5	Integrity Life Insurance	5.61
6	National Integrity Life	5.68	6	National Integrity Life	5.61
7	United of Omaha	5.67	7	Lincoln Benefit Life Company	5.59
8	Presidential Life Ins Co	5.66	8	Presidential Life Ins Co	5.58
9	Genworth Financial	5.49	9	Genworth Financial	5.41
10	Genworth New York	5.49	10	Genworth New York	5.41
11	Allianz Life Ins Co of N.A.	5.34	11	Allianz Life Ins Co of N.A.	5.28

#### SPIA (Single Premium Immediate Annuity) Age 65 --- Sorted by Name of Insurance Company (Study # 5)

COMPARATIVE ANNUITY REPORT June 2009 Copyright 2009 WebAnnuities.com, Inc. All rights reserved.

	SPIA Age 65 - MALE Single Life with No Beneficiary				SPIA Age 65 - MALE Single Life with 10 Years Certain	
		Average=				Average=
		6.62				6.36
		Male				Male
	Company/Program	Factor	Ш		Company/Program	Factor
1	Allianz Life Ins Co of N.A.	6.34		1	Allianz Life Ins Co of N.A.	6.07
2	American National Ins Co	6.73		2	American National Ins Co	6.47
3	Genworth Financial	6.45		3	Genworth Financial	6.20
4	Genworth New York	6.45		4	Genworth New York	6.20
5	Integrity Life Insurance	6.58		5	Integrity Life Insurance	6.33
6	Kansas City Life Ins Co	6.83		6	Kansas City Life Ins Co	6.52
7	Lincoln Benefit Life Company	6.74		7	Lincoln Benefit Life Company	6.44
8	MetLife Investors	6.74		8	MetLife Investors	6.45
9	National Integrity Life	6.58		9	National Integrity Life	6.33
10	Presidential Life Ins Co	6.81		10	Presidential Life Ins Co	6.51
11	United of Omaha	6.56		11	United of Omaha	6.44

	SPIA Age 65 - FEMALE Single Life with No Beneficiary			SPIA Age 65 - FEMALE Single Life with 10 Years Certain	
		Average=		-	Average=
		6.14		Average=	6.00
		Female			Female
	Company/Program	Factor		Company/Program	Factor
1	Allianz Life Ins Co of N.A.	5.84	1	Allianz Life Ins Co of N.A.	5.71
2	American National Ins Co	6.23	2	American National Ins Co	6.09
3	Genworth Financial	6.01	3	Genworth Financial	5.86
4	Genworth New York	6.01	4	Genworth New York	5.86
5	Integrity Life Insurance	6.17	5	Integrity Life Insurance	6.03
6	Kansas City Life Ins Co	6.27	6	Kansas City Life Ins Co	6.14
7	Lincoln Benefit Life Company	6.23	7	Lincoln Benefit Life Company	6.04
8	MetLife Investors	6.22	8	MetLife Investors	6.07
9	National Integrity Life	6.17	9	National Integrity Life	6.03
10	Presidential Life Ins Co	6.24	10	Presidential Life Ins Co	6.08
11	United of Omaha	6.18	11	United of Omaha	6.13

### SPIA (Single Premium Immediate Annuity) Age 65 --- Sorted by Rate Factor (Study # 6) COMPARATIVE ANNUITY REPORT June 2009 Copyright 2009 WebAnnuities.com, Inc. All rights reserved.

	SPIA Age 65 - MALE			SPIA Age 65 - MALE	
	Single Life with No Beneficiary			Single Life with 10 Years Certain	١
		Average=			Average=
		6.62			6.36
		Male			Male
	Company/Program	Factor		Company/Program	Factor
1	Kansas City Life Ins Co	6.83	1	Kansas City Life Ins Co	6.52
2	Presidential Life Ins Co	6.81	2	Presidential Life Ins Co	6.51
3	Lincoln Benefit Life Company	6.74	3	American National Ins Co	6.47
4	MetLife Investors	6.74	4	MetLife Investors	6.45
5	American National Ins Co	6.73	5	Lincoln Benefit Life Company	6.44
6	Integrity Life Insurance	6.58	6	United of Omaha	6.44
7	National Integrity Life	6.58	7	Integrity Life Insurance	6.33
8	United of Omaha	6.56	8	National Integrity Life	6.33
9	Genworth Financial	6.45	9	Genworth Financial	6.20
10	Genworth New York	6.45	10	Genworth New York	6.20
11	Allianz Life Ins Co of N.A.	6.34	11	Allianz Life Ins Co of N.A.	6.07

	SPIA Age 65 - FEMALE Single Life with No Beneficiary			SPIA Age 65 - FEMALE Single Life with 10 Years Certain	
		Average=		_	Average=
		6.14		Average=	6.00
	Company/Program	Female Factor		Company/Program	Female Factor
1	Kansas City Life Ins Co	6.27	1	Kansas City Life Ins Co	6.14
2	Presidential Life Ins Co	6.24	2	United of Omaha	6.13
3	American National Ins Co	6.23	3	American National Ins Co	6.09
4	Lincoln Benefit Life Company	6.23	4	Presidential Life Ins Co	6.08
5	MetLife Investors	6.22	5	MetLife Investors	6.07
6	United of Omaha	6.18	6	Lincoln Benefit Life Company	6.04
7	Integrity Life Insurance	6.17	7	Integrity Life Insurance	6.03
8	National Integrity Life	6.17	8	National Integrity Life	6.03
9	Genworth Financial	6.01	9	Genworth Financial	5.86
10	Genworth New York	6.01	10	Genworth New York	5.86
11	Allianz Life Ins Co of N.A.	5.84	11	Allianz Life Ins Co of N.A.	5.71

### SPIA (Single Premium Immediate Annuity) Age 70 --- Sorted by Name of Insurance Company (Study # 7) COMPARATIVE ANNUITY REPORT June 2009 Copyright 2009 WebAnnuities.com, Inc. All rights reserved.

	SPIA Age 70 - MALE Single Life with No Beneficiary			SPIA Age 70 - MALE Single Life with 10 Years Certain	
	,	Average= 7.51		J	Average= 6.99
	Company/Program	Male Factor		Company/Program	Male Factor
1	Allianz Life Ins Co of N.A.	7.23	1	Allianz Life Ins Co of N.A.	6.68
2	American National Ins Co	7.67	2	American National Ins Co	7.13
3	Genworth Financial	7.37	3	Genworth Financial	6.87
4	Genworth New York	7.37	4	Genworth New York	6.87
5	Integrity Life Insurance	7.40	5	Integrity Life Insurance	6.90
6	Kansas City Life Ins Co	7.66	6	Kansas City Life Ins Co	7.12
7	Lincoln Benefit Life Company	7.58	7	Lincoln Benefit Life Company	7.04
8	MetLife Investors	7.66	8	MetLife Investors	7.05
9	National Integrity Life	7.40	9	National Integrity Life	6.90
10	Presidential Life Ins Co	7.83	10	Presidential Life Ins Co	7.22
11	United of Omaha	7.43	11	United of Omaha	7.08

	SPIA Age 70 - FEMALE Single Life with No Beneficiary			SPIA Age 70 - FEMALE Single Life with 10 Years Certain	1
	,	Average=		3	Average=
		6.87			6.58
		Female			Female
	Company/Program	Factor		Company/Program	Factor
1	Allianz Life Ins Co of N.A.	6.59	1	Allianz Life Ins Co of N.A.	6.30
2	American National Ins Co	7.00	2	American National Ins Co	6.72
3	Genworth Financial	6.75	3	Genworth Financial	6.46
4	Genworth New York	6.75	4	Genworth New York	6.46
5	Integrity Life Insurance	6.85	5	Integrity Life Insurance	6.57
6	Kansas City Life Ins Co	7.00	6	Kansas City Life Ins Co	6.67
7	Lincoln Benefit Life Company	6.91	7	Lincoln Benefit Life Company	6.59
8	MetLife Investors	6.96	8	MetLife Investors	6.64
9	National Integrity Life	6.85	9	National Integrity Life	6.57
10	Presidential Life Ins Co	7.05	10	Presidential Life Ins Co	6.73
11	United of Omaha	6.90	11	United of Omaha	6.72

### SPIA (Single Premium Immediate Annuity) Age 70 --- Sorted by Rate Factor (Study # 8) COMPARATIVE ANNUITY REPORT June 2009 Copyright 2009 WebAnnuities.com, Inc. All rights reserved.

	SPIA Age 70 - MALE Single Life with No Beneficiary			SPIA Age 70 - MALE Single Life with 10 Years Certai	in
		Average=		_	Average=
		7.51			6.99
	Company/Program	Male Factor		Company/Program	Male Factor
1	Presidential Life Ins Co	7.83	1	Presidential Life Ins Co	7.22
2	American National Ins Co	7.67	2	American National Ins Co	7.13
3	Kansas City Life Ins Co	7.66	3	Kansas City Life Ins Co	7.12
4	MetLife Investors	7.66	4	United of Omaha	7.08
5	Lincoln Benefit Life Company	7.58	5	MetLife Investors	7.05
6	United of Omaha	7.43	6	Lincoln Benefit Life Company	7.04
7	Integrity Life Insurance	7.40	7	Integrity Life Insurance	6.90
8	National Integrity Life	7.40	8	National Integrity Life	6.90
9	Genworth Financial	7.37	9	Genworth Financial	6.87
10	Genworth New York	7.37	10	Genworth New York	6.87
11	Allianz Life Ins Co of N.A.	7.23	11	Allianz Life Ins Co of N.A.	6.68

	SPIA Age 70 - FEMALE Single Life with No Beneficiary			SPIA Age 70 - FEMALE Single Life with 10 Years Certain	
		Average= 6.87			Average= 6.58
	Company/Program	Female Factor		Company/Program	Female Factor
1	Presidential Life Ins Co	7.05	1	Presidential Life Ins Co	6.73
2	American National Ins Co	7.00	2	American National Ins Co	6.72
3	Kansas City Life Ins Co	7.00	3	United of Omaha	6.72
4	MetLife Investors	6.96	4	Kansas City Life Ins Co	6.67
5	Lincoln Benefit Life Company	6.91	5	MetLife Investors	6.64
6	United of Omaha	6.90	6	Lincoln Benefit Life Company	6.59
7	Integrity Life Insurance	6.85	7	Integrity Life Insurance	6.57
8	National Integrity Life	6.85	8	National Integrity Life	6.57
9	Genworth Financial	6.75	9	Genworth Financial	6.46
10	Genworth New York	6.75	10	Genworth New York	6.46
11	Allianz Life Ins Co of N.A.	6.59	11	Allianz Life Ins Co of N.A.	6.30

### SPIA (Single Premium Immediate Annuity) Age 75 --- Sorted by Name of Insurance Company (Study # 9) COMPARATIVE ANNUITY REPORT June 2009 Copyright 2009 WebAnnuities.com, Inc. All rights reserved.

	SPIA Age 75 - MALE			SPIA Age 75 - MALE	
	Single Life with No Beneficiary	Average= 8.77		Single Life with 10 Years Certai	n Average= 7.72
	Company/Program	Male Factor		Company/Program	Male Factor
1	Allianz Life Ins Co of N.A.	8.50	1	Allianz Life Ins Co of N.A.	7.35
2	American National Ins Co	8.97	2	American National Ins Co	7.90
3	Genworth Financial	8.74	3	Genworth Financial	7.64
4	Genworth New York	8.74	4	Genworth New York	7.64
5	Integrity Life Insurance	8.47	5	Integrity Life Insurance	7.54
6	Kansas City Life Ins Co	9.06	6	Kansas City Life Ins Co	7.99
7	Lincoln Benefit Life Company	8.69	7	Lincoln Benefit Life Company	7.75
8	MetLife Investors	8.94	8	MetLife Investors	7.73
9	National Integrity Life	8.47	9	National Integrity Life	7.54
10	Presidential Life Ins Co	9.31	10	Presidential Life Ins Co	8.03
11	United of Omaha	8.58	11	United of Omaha	7.76

	SPIA Age 75 - FEMALE Single Life with No Beneficiary			SPIA Age 75 - FEMALE Single Life with 10 Years Certai	n
	<b>g</b> ,	Average= 7.96			Average= 7.34
	Company/Program	Female Factor		Company/Program	Female Factor
1	Allianz Life Ins Co of N.A.	7.72	1	Allianz Life Ins Co of N.A.	7.02
2	American National Ins Co	8.17	2	American National Ins Co	7.52
3	Genworth Financial	7.87	3	Genworth Financial	7.22
4	Genworth New York	7.87	4	Genworth New York	7.22
5	Integrity Life Insurance	7.83	5	Integrity Life Insurance	7.26
6	Kansas City Life Ins Co	8.19	6	Kansas City Life Ins Co	7.57
7	Lincoln Benefit Life Company	7.84	7	Lincoln Benefit Life Company	7.28
8	MetLife Investors	8.08	8	MetLife Investors	7.37
9	National Integrity Life	7.83	9	National Integrity Life	7.26
10	Presidential Life Ins Co	8.27	10	Presidential Life Ins Co	7.54
11	United of Omaha	7.94	11	United of Omaha	7.44

### <u>SPIA (Single Premium Immediate Annuity)</u> <u>Age 75 --- Sorted by Rate Factor (Study # 10)</u> COMPARATIVE ANNUITY REPORT June 2009 Copyright 2009 WebAnnuities.com, Inc. All rights reserved.

	SPIA Age 75 - MALE Single Life with No Beneficiary			SPIA Age 75 - MALE Single Life with 10 Years Certai	n
		Average= 8.77			Average= 7.72
	Company/Program	Male Factor		Company/Program	Male Factor
1	Presidential Life Ins Co	9.31	1	Presidential Life Ins Co	8.03
2	Kansas City Life Ins Co	9.06	2	Kansas City Life Ins Co	7.99
3	American National Ins Co	8.97	3	American National Ins Co	7.90
4	MetLife Investors	8.94	4	United of Omaha	7.76
5	Genworth Financial	8.74	5	Lincoln Benefit Life Company	7.75
6	Genworth New York	8.74	6	MetLife Investors	7.73
7	Lincoln Benefit Life Company	8.69	7	Genworth Financial	7.64
8	United of Omaha	8.58	8	Genworth New York	7.64
9	Allianz Life Ins Co of N.A.	8.50	9	Integrity Life Insurance	7.54
10	Integrity Life Insurance	8.47	10	National Integrity Life	7.54
11	National Integrity Life	8.47	11	Allianz Life Ins Co of N.A.	7.35

	SPIA Age 75 - FEMALE Single Life with No Beneficiary			SPIA Age 75 - FEMALE Single Life with 10 Years Certain	1
		Average= 7.96			Average= 7.34
	Company/Program	Female Factor		Company/Program	Female Factor
1	Presidential Life Ins Co	8.27	1	Kansas City Life Ins Co	7.57
2	Kansas City Life Ins Co	8.19	2	Presidential Life Ins Co	7.54
3	American National Ins Co	8.17	3	American National Ins Co	7.52
4	MetLife Investors	8.08	4	United of Omaha	7.44
5	United of Omaha	7.94	5	MetLife Investors	7.37
6	Genworth Financial	7.87	6	Lincoln Benefit Life Company	7.28
7	Genworth New York	7.87	7	Integrity Life Insurance	7.26
8	Lincoln Benefit Life Company	7.84	8	National Integrity Life	7.26
9	Integrity Life Insurance	7.83	9	Genworth Financial	7.22
10	National Integrity Life	7.83	10	Genworth New York	7.22
11	Allianz Life Ins Co of N.A.	7.72	11	Allianz Life Ins Co of N.A.	7.02

#### **Notes of Explanation on Multi-Year Guarantee Annuity (MYGA) Study**

A Multi-Year Guarantee Annuity ("CD-Like Annuity") offers an Interest Rate which is guaranteed for a specified number of years (usually from 3 to 10 years); and by contract the Interest Rate <u>cannot change</u> either up or down during this time frame. Surrender charge percentage rates will vary from carrier to carrier, but often match in years the interest rate guarantee period. At the end of the guarantee period the owner will normally have a 30-day period to either withdraw or rollover funds with no penalty— if no action is taken during this "30-day window", the contract will automatically renew for the same period of years as in the previous contract at a new guaranteed interest rate (often also restarting the same early surrender penalty schedule).

**Maximum Issue Age** — This is the older age at which the company will accept premium to start a new annuity contract. Please note the variances in age for specific categories. The modifiers are as follows: "Owner"; "Annuitant"; "NQ" = Non-Qualified (funds from CD's sale of home or other property, etc.); and "Q" = Qualified Annuity i.e., IRA, 401K, 403(b).

**Minimum Premium** — This is the smallest deposit amount a company will accept to issue the contract for a Non-Qualified ('NQ') or Qualified ('Q') funds annuity.

**Interest Rates**—Some programs offer a **Yr. 1 Bonus** which makes the 1st Year interest rate higher than the rate credited in the following years ("Other Years").